
Poly-Classic®Craftsman

THE STYLE IS TIMELESS. NOW THE COLUMN IS, TOO.

Born out of the understated, practical tradition of the early 1900s Arts and Crafts movement, the square tapered column has become popular in modern adaptations of the Craftsman, Prairie, Bungalow, Country and Mission style homes of today. Now this timeless style is available in expanded cellular PVC for quick, easy assembly and virtually maintenance-free performance!







POLY-CLASSIC® CRAFTSMAN FLUTED NON-TAPERED SQUARE POLY-CLASSIC® CRAFTSMAN UNFLUTED NON-TAPERED SQUARE POLY-CLASSIC® CRAFTSMAN PANELED NON-TAPERED SQUARE POLY-CLASSIC®
CRAFTSMAN PANELED
TAPERED SQUARE

POLY-CLASSIC® CRAFTSMAN UNFLUTED TAPERED SQUARE

ABOUT OUR CRAFTSMAN COLUMNS

An architectural design movement established in the early 1900's, the craftsman style has experienced a rebirth in popularity 100 years later. Turncraft has taken the classic craftsmanship of that earlier period, added modern materials and produced our Craftsman Series.

Crafted in our Architectural plant in White City, Oregon, we have resurrected the popular design elements using all-weather expanded PVC materials that will endure to the next generation.

POLY-CLASSIC CRAFTSMAN SERIES

Poly-Classic® Craftsman Series Column panels are not prone to the same environmental damage as real wood, like splitting or cracking. Their E-Z Lock joints will not separate due to disproportionate changes in panel dimensions common to wooden Craftsman columns. With two coats of acrylic latex paint, Poly-Classic Craftsman Series Columns will deliver years of service as promised by their Limited Lifetime Warranty against rot, corrosion, and moisture damage. All Turncraft Poly-Classic Craftsman Columns are covered by a Limited Lifetime Warranty to the original purchaser. Warranty details are available from your distributor or our web site www.Turncraft.com.



TURNCRAFT'S CRAFTSMAN SERIES COLUMNS WILL TRANSFORM A BEAUTIFUL HOME INTO A TRULY CLASSIC HOME. AVAILABLE IN TAPERED, NON-TAPERED, SMOOTH, FLUTED AND RAISED PANEL STYLES, YOU CAN CREATE THE STYLE YOU WANT AND KNOW THE COLUMNS WILL STAND BEAUTIFULLY FOR YEARS. GUARANTEED!

Poly-Classic Craftsman Series Columns offer yesterday's building styles with today's most advanced materials and construction techniques. They are offered in tapered and non-tapered, smooth, fluted, and raised panel styles.


Manufactured using an E-Z Lock joint design, Poly-Classic Craftsman Series Columns are made from expanded cellular PVC, so, like their wooden forbearers, they can be trimmed, drilled, and fastened with traditional carpentry tools. Unlike traditional wooden columns that required exceptional joinery work and assembly, Poly-Classic Craftsman Series Columns are ready for quick and simple installation. Their hollow centers are also useful as channels for downspouts, wiring, and plumbing.

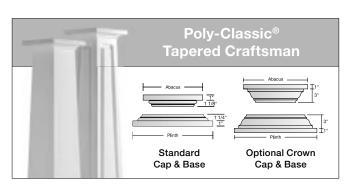
FOR YOUR CONVENIENCE

Professionally drawn, fully detailed standard and custom plans for products in the Turncraft Poly-Classic Craftsman Series are available upon request. Choose from PDF format for easy printing or CAD file (DXF, DWG, AEC) format for inclusion in project plans.

CREATE YOUR OWN LOOK

Turncraft welcomes the opportunity to customize your columns. Match your own home style with this versatile column series. Our experienced design department can work with your dealer to create your own custom order specifications.





Tapered Craftsman - Availability					
Nominal Bottom	P	vailable Col	umn Length	S	
Column Width	4'	5'	6'	8'	
10"	✓•	✓•	✓•	✓•	
12"	✓•	✓•	✓•	✓•	
16"	✓•	✓•	√ •	✓•	
20"	✓•	✓•	✓•	✓•	
24"	✓•	✓•	✓•	✓•	

[✓] Available unfluted. • Available paneled.

Tapered Craftsman - Shaft Specifications					
Column Bottom		Column Top			
Nominal Width	Net Width*	Nominal Width	Net Width		
10"	9 5/8"	6"	5 %"		
12"	11 %"	8"	7 %"		
16"	15 %"	12"	11 %"		
20"	19 %"	14"	13 %"		
24"	23 %"	16"	15 %"		

^{*} Before trimming.

Tapered Craftsman - Base Specifications						
Nominal Bottom Column Width	Plinth Width	Plinth Height	Moulding Height	Inside Opening		
10"	13 %"	1"	1 %"	5 %"		
12"	15 %"	1"	1 %"	7 5/8"		
16"	19 %"	1"	1 %"	11 %"		
20"	23 %"	1"	1 %"	15 %"		
24"	27 %"	1"	1 %"	19 %"		

Tapered Craftsman - Cap Specifications						
Nominal Bottom Column Width	Abacus Width	Abacus Height	Moulding Height	Inside Opening		
10"	9 5/8"	1"	1 1/8"	3 %"		
12"	11 %"	1"	1 1/8"	3 5/8"		
16"	15 %"	1"	1 1/8"	7 %"		
20"	17 %"	1"	1 1/8"	9 5/8"		
24"	19 %"	1"	1 1/8"	11 %"		

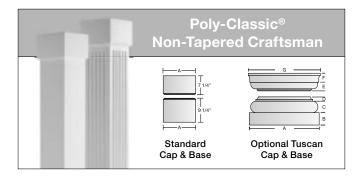
Tapered Craftsman - Panels Specifications						
Nominal Bottom Column Width	Recess Width on Raised Panels	Side & Top of Shaft Before Recess				
10"	11/16"	1 1/4"				
12"	1 1/4"	1 ½"				
16"	1 1/4"	1 ½"				
20"	1 1/4"	1 ½"				
24"	1 1/4"	1 ½"				

Optional Crown Cap & Base

Tapered Craftsman - Crown Base Specifications						
Nominal Bottom Column Width	Plinth Width	Plinth Height	Moulding Height	Inside Opening		
12"	17 %"	1"	3"	7 %"		
16"	21 %"	1"	3"	11 %"		
20"	25 %"	1"	3"	15 %"		
24"	29 %"	1"	3"	19 %"		

Tapered Craftsman - Crown Cap Specifications						
Nominal Bottom Column Width	Abacus Width	Abacus Height	Moulding Height	Inside Opening		
12"	13 %"	1"	3"	3 %"		
16"	17 %"	1"	3"	7 %"		
20"	19 %"	1"	3"	9 %"		
24"	21 %"	1"	3"	11 %"		

Turncraft welcomes the opportunity to customize your columns. Match your own home style with this versatile column series. Call our experienced design department for information and pricing to create your own custom order specifications.



Non-Tapered Craftsman - Availability								
Nominal	Available Column Lengths							
Column Width	4'	4' 5' 6' 8' 10'						
6"	√• ▲	√• ▲	√• ▲	√• ▲	√• ▲			
8"	√• ▲	√• ▲	√• ▲	√• ▲	√• ▲			
10"	√• ▲	√• ▲	√• ▲	√• ▲	√• ▲			
12"	√• ▲	√• ▲	√• ▲	√• ▲	√• ▲			

✓ Available unfluted. • Available fluted. ▲ Available paneled.

Non-Tapered Craftsman - Shaft Specifications						
Column Shaft						
Nominal Width	Net Width	Inside Diameter				
6"	5 %"	4 3/8"				
8"	7 %"	6 3/8"				
10"	9 %"	8 3/8"				
12"	11 %"	10 %"				

Non-Tapered Craftsman - Cap & Base Specifications					
Nominal Column Width	Cap & Base Width - A	Base Moulding Wrap Height	Cap Height		
6"	7"	9 1/4"	7 1/4"		
8"	9"	9 1/4"	7 1/4"		
10"	11"	9 1/4"	7 1/4"		
12"	13"	9 1/4"	7 1/4"		

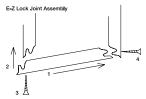
Non-Tapered Craftsman - Flutes & Panels Specifications						
Nominal Column Width	Number of Flutes	Flute Width (approx.)	Side of Shaft Before Flute	Recess Width on Raised Panels	Side & Top of Shaft Before Recess	
6"	5	1/2"	1 1/16"	11/16"	1 1/4"	
8"	5	3/4"	1 3/16"	1 1/4"	1 ½"	
10"	5	1"	1 5/16"	1 1/4"	1 ½"	
12"	5	1 1/4"	1 3/16"	1 1/4"	1 ½"	

Optional Tuscan Cap & Base

Non-Tapered Craftsman - Tuscan Base Specifications					
Nominal Column	Plinth		2000		Total
Width	Α	В	С	D	B-D
6"	8 1/16"	1 ½"	1 1/4"	15/32"	3 7/32"
8"	10 %"	1 %"	1 ¾"	5/8"	4 1/4"
10"	13 ½"	2 %"	2 1/8"	3/4"	5 1/4"
12"	17"	2 ¾"	2 %"	7/8"	6"

Non-Tapered Craftsman - Tuscan Cap Specifications							
Nominal Column Width	Moulding	Aba	Total				
	E	F	G	E-F			
6"	31/32"	1 1/16"	8 7/16"	2 1/32"			
8"	1 5/16"	1 3/8"	11 1/4"	2 11/16"			
10"	1 13/16"	1 ¾"	13 7⁄32"	3 %16"			
12"	1 1/8"	2"	17 1/4"	3 1/8"			

E-Z Lock Joint System



POLY-CLASSIC® CRAFTSMAN SERIES COLUMNS

These columns give builders and homeowners the opportunity to recapture the simple, honest artistry of yesterday's craftsmen with today's most advanced materials and construction techniques. They are offered in tapered and non-tapered, fluted, and raised panel styles.

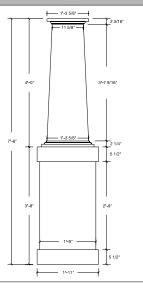
Manufactured using an E-Z Lock joint design, Poly-Classic Craftsman Series Columns are made from expanded cellular PVC, so, like their wooden forbearers, they can be trimmed, drilled, and fastened with traditional carpentry tools. Unlike traditional wooden columns that required exceptional joinery work and assembly, Poly-Classic Craftsman Series Columns are ready for quick and simple installation. Their hollow centers are also useful as channels for downspouts, wiring, and plumbing.

Craftsman Series columns are not load bearing. They must be installed around a pre-installed structural support (not provided by Turncraft). Columns must not be painted or finished with textures or colors that absorb excessive sunlight.

Fully detailed standard and custom plans

FOR YOUR CONVENIENCE

Professionally drawn, fully detailed standard and custom plans for products in the Turncraft Poly-Classic Craftsman Series are available upon request. Choose from PDF format for easy printing or CAD file (DXF, DWG, AEC) format for inclusion in project plans.



Square Ornamental Capitals



Turncraft is now able to offer Ornamental Capitals for our Craftsman columns. The following styles and sizes are currently available. Contact us for more information on other styles and options.

	6"	8"	10"	12"
Greek Erectheum	х	х	х	х
Roman Ionic	х	х	х	х
Scamozzi	х	х	х	х
Temple of Winds	х	х	х	х
Roman Corinthian	х	х	х	х